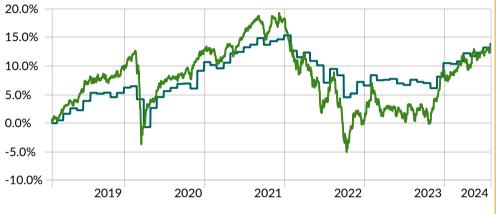
# Hawksmoor Cautious Sustainable World (0-40% Equity)

As of 31/07/2024

## Objective

Cautious (0–40% Equity) portfolios are intended for clients where a degree of equity risk is appropriate through an investment cycle, but where the longer-term preservation of capital is of primary importance. The portfolio will be managed with an asset allocation and risk profile consistent with a Defaqto Risk Profile of 3. You should be looking to invest for at least 3 years. The objective of this portfolio is to invest into funds with a Sustainable or Ethical mandate and seeks to provide returns from a combination of income and capital growth.

## Performance (since inception)



-Hawksmoor Cautious Sustainable World

-ARC Sterling Cautious

# **Cumulative Performance**

	3 Months	1 Year	3 Years	5 Years	Since Inception
Hawksmoor Cautious Sustainable World	3.16	10.30	-2.60	5.35	13.70
ARC Sterling Cautious	2.06	5.98	0.26	8.28	14.03

## Annual Performance

	YTD	2023	2022	2021	2020
Hawksmoor Cautious Sustainable World	4.03	8.80	-15.08	4.95	3.13
ARC Sterling Cautious	3.19	3.68	-7.60	4.23	4.20

There may be small variations in portfolio yield, costs and past performance of the portfolio between platforms due to share class and fund availability, and because of the timing of the trading. Performance data sourced from Morningstar (total return, bid to bid, excluding fund rebates, and excluding fees applied by the platform and adviser, but including Hawksmoor's fee). These figures refer to the past and past performance is not a reliable indicator of future results.



# **Portfolio Facts**

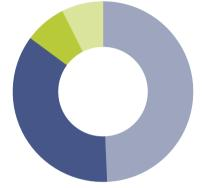
Inception Date:	04/02/2019
Estimated Portfolio Yield	(%): 3.07
5 Year Return (%):	5.35
# of Holdings:	
Hawksmoor annual management charge (%)	: 0.25
Ongoing charges of underlying funds (%):	0.63
Transactional and incidental costs of underlying funds (%):	0.09

#### Ratings



Fund Name	Portfolio Weighting %
Close Sustainable Select Fixed Inc X Inc	9.0
Rathbone Ethical Bond I Inc	9.0
Vontobel TwentyFour Sust S/T Bd IncAQNG£	9.0
RLBF II Royal London Ethical Bond M Inc	8.0
CT UK Social Bond Z Inc£	7.0
Cash	6.0
Liontrust Sust Fut Glbl Gr 2 Net Acc	6.0
Royal London Sustainable Leaders D Acc	6.0
CT Responsible Global Equity 2 Inc	5.0
EdenTree Responsible & Sust Glbl Eq B	5.0

#### Asset Allocation



	%
<ul> <li>Bond</li> </ul>	49
• Stock	36
Cash	7
<ul> <li>Other</li> </ul>	7
Total	100

## Manager Information

The Hawksmoor Model Portfolio Service is managed by:

Richard Philbin CIO-Investment Solutions



Kishan Raja Investment Manager

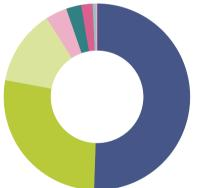


For more information, please contact Jill Gill on 01392 454708 or at jill.gill@hawksmoorim.co.uk

### Availability

This Portfolio is available on the following platforms: Aegon Retirement, Aviva, IFDL, Novia, Quilter, Standard Life Wrap, Transact

### Equity Region Exposure Breakdown



	%
<ul> <li>North America</li> </ul>	51
<ul> <li>United Kingdom</li> </ul>	27
Europe dev	13
• Japan	4
<ul> <li>Asia dev</li> </ul>	3
<ul> <li>Australasia</li> </ul>	2
<ul> <li>Asia emrg</li> </ul>	1
• Other	0
Total	100

There may be small variations in the holdings and asset allocation of the portfolio between platforms due to share class and fund availability. Where a fund is not available on a platform, a suitable alternative is chosen. There may be some circumstances when certain investments (e.g. property funds) may not be readily realisable and investors may experience difficulty in selling the investment or in obtaining reliable information as to its value. The values may not equal 100 due to rounding.

Important Information. For Professional advisers only. This document is issued by Hawksmoor Investment Management Limited ("Hawksmoor") which is authorised and regulated by the Financial Conduct Authority. Hawksmoor's registered office is 2nd Floor Stratus House, Emperor Way, Exeter Business Park, Exeter, Devon EX1 3QS. Company Number: 6307442. This document does not constitute an offer or invitation to any person, nor should its content be interpreted as investment or tax advice for which you should consult your financial adviser and/or accountant. The information and opinions herein are compiled from sources believed to be reliable at the time of writing and are given in good faith, but no representation is made as to their accuracy, completeness, or correctness. Any opinion expressed in this document, whether in general or both on the performance of individual securities and in a wider economic context, represents the views of Hawksmoor at the time of preparation and may be subject to change. Past performance is not a guide to future performance. The value of an investment and any income from it can fall as well as rise as a result of market and currency fluctuations. You may not get back the amount you originally invested. All information referred herein is at the report date unless otherwise stated.

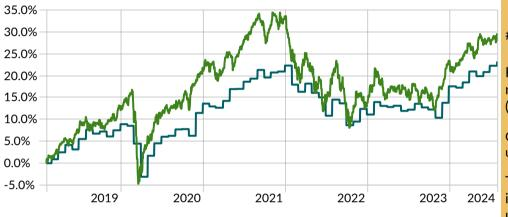
# Hawksmoor Moderate Sustainable World (40-60% Equity)

As of 31/07/2024

### Objective

Moderate (40–60% Equity) portfolios are intended for clients seeking returns in excess of inflation, typically with an equity content of close to 50%. These returns are not to the exclusion of the longer-term preservation of capital. The Portfolio value will tend to rise and fall with equity markets, but to a lesser degree. The portfolio will be managed with an asset allocation and risk profile consistent with a Defaqto Risk Profile of 5. You should be looking to invest for at least 5 years. The objective of this portfolio is to invest into funds with a Sustainable or Ethical mandate and seeks to provide returns from a combination of income and capital growth.

#### Performance (from inception)



-Hawksmoor Moderate Sustainable World

-ARC Sterling Balanced Asset

## **Cumulative Performance**

	3 Months	1 Year	3 Years	5 Years	Since Inception
Hawksmoor Moderate Sustainable World	3.16	9.92	0.06	17.71	29.65
ARC Sterling Balanced Asset	2.80	8.50	3.29	14.46	23.23

## Annual Performance

	YTD	2023	2022	2021	2020
Hawksmoor Moderate Sustainable World	5.06	8.44	-14.77	10.25	8.01
ARC Sterling Balanced Asset	4.84	5.79	-9.14	7.64	4.31

There may be small variations in portfolio yield, costs and past performance of the portfolio between platforms due to share class and fund availability, and because of the timing of the trading. Performance data sourced from Morningstar (total return, bid to bid, excluding fund rebates, and excluding fees applied by the platform and adviser, but including Hawksmoor's fee). These figures refer to the past and past performance is not a reliable indicator of future results.



# **Portfolio Facts**

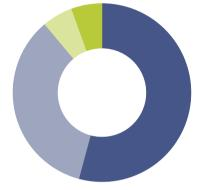
Inception Date:	04/02/2019
Estimated Portfolio Yield	(%): 2.60
5 Year Return (%):	17.71
# of Holdings:	17
Hawksmoor annual management charge (%):	0.25
Ongoing charges of underlying funds (%):	0.68
Transactional and incidental costs of underlying funds (%):	0.12

### Ratings



Fund Name	Portfolio Weighting %
Close Sustainable Select Fixed Inc X Inc	9.5
Rathbone Ethical Bond I Inc	9.0
Janus Henderson UK Responsible Inc I Inc	8.0
Royal London Sustainable Leaders C Inc	8.0
RLBF II Royal London Ethical Bond M Inc	7.5
CT UK Social Bond Z Inc£	6.0
EdenTree Responsible & Sust Glbl Eq B	6.0
Janus Henderson Global Sust Eq I Inc	6.0
Vontobel TwentyFour Sust S/T Bd IncAQNG£	6.0
CT Responsible Global Equity 2 Inc	5.0

#### Asset Allocation



	%
<ul> <li>Stock</li> </ul>	54
<ul> <li>Bond</li> </ul>	35
• Other	6
Cash	6
Total	100
lotal	

### Manager Information

The Hawksmoor Model Portfolio Service is managed by:

**Richard Philbin** CIO-Investment Solutions



**Kishan Raja** Investment Manager

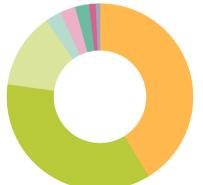


For more information, please contact **D0** Jill Gill on 01392 454708 or at jill.gill@hawksmoorim.co.uk

### **Availability**

> This Portfolio is available on the following platforms: Aegon Retirement, Aviva, IFDL, Novia, Quilter, Standard Life Wrap, Transact

#### Equity Region Exposure Breakdown



% North America 41 • United Kingdom 36 Europe Developing 13 Asia Emerging 3 3 Japan 2 Asia Developing 1 Australasia 1 Latin America Africa/Middle East 0 Europe Emerging 0 Total 100

There may be small variations in the holdings and asset allocation of the portfolio between platforms due to share class and fund availability. Where a fund is not available on a platform, a suitable alternative is chosen. There may be some circumstances when certain investments (e.g. property funds) may not be readily realisable and investors may experience difficulty in selling the investment or in obtaining reliable information as to its value. The values may not equal 100 due to rounding.

Important Information. For Professional advisers only. This document is issued by Hawksmoor Investment Management Limited ("Hawksmoor") which is authorised and regulated by the Financial Conduct Authority. Hawksmoor's registered office is 2nd Floor Stratus House, Emperor Way, Exeter Business Park, Exeter, Devon EX1 3QS. Company Number: 6307442. This document does not constitute an offer or invitation to any person, nor should its content be interpreted as investment or tax advice for which you should consult your financial adviser and/or accountant. The information and opinions herein are compiled from sources believed to be reliable at the time of writing and are given in good faith, but no representation is made as to their accuracy, completeness, or correctness. Any opinion expressed in this document, whether in general or both on the performance of individual securities and in a wider economic context, represents the views of Hawksmoor at the time of preparation and may be subject to change. Past performance is not a guide to future performance. The value of an investment and any income from it can fall as well as rise as a result of market and currency fluctuations. You may not get back the amount you originally invested. All information referred herein is at the report date unless otherwise stated.

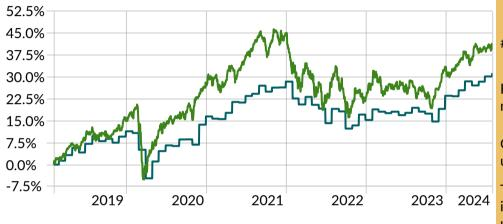
# Hawksmoor Adventurous Sustainable World (60-80% Equity)

As of 31/07/2024

### Objective

Adventurous (60–80% Equity) portfolios are intended for clients seeking returns similar to global equity markets, though not to the exclusion of capital preservation. The Portfolio value will tend to rise and fall with equity markets. The portfolio will be managed with an asset allocation and risk profile consistent with a Defaqto Risk Profile of 6. You should be looking to invest for at least 7 years. The objective of this portfolio is to invest into funds with a Sustainable or Ethical mandate and seeks to provide returns from a combination of income and capital growth.

### Performance (from inception)



-Hawksmoor Adventurous Sustainable World

-ARC Sterling Steady Growth

# **Cumulative Performance**

	3 Months	1 Year	3 Years	5 Years	Since Inception
Hawksmoor Adventurous Sustainable World	3.66	10.16	1.79	26.17	39.72
ARC Sterling Steady Growth	3.34	9.96	5.72	19.62	29.61

# Annual Performance

	YTD	2023	2022	2021	2020
Hawksmoor Adventurous Sustainable World	6.07	8.61	-15.19	14.08	10.57
ARC Sterling Steady Growth	6.29	7.20	-10.23	10.24	4.56

There may be small variations in portfolio yield, costs and past performance of the portfolio between platforms due to share class and fund availability, and because of the timing of the trading. Performance data sourced from Morningstar (total return, bid to bid, excluding fund rebates, and excluding fees applied by the platform and adviser, but including Hawksmoor's fee). These figures refer to the past and past performance is not a reliable indicator of future results.



# **Portfolio Facts**

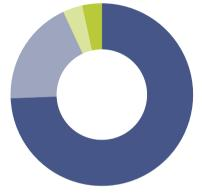
	Inception Date:	04/02/2019
	Estimated Portfolio Yield	(%): 2.09
	5 Year Return (%):	26.17
	# of Holdings:	
	Hawksmoor annual management charge (%):	0.25
-	Ongoing charges of underlying funds (%):	0.70
	Transactional and incidental costs of underlying funds (%):	0.14

#### Ratings



Fund Name	Portfolio Weighting %
Janus Henderson UK Responsible Inc I Inc	9.0
Royal London Sustainable Leaders C Inc	9.0
Close Sustainable Select Fixed Inc X Acc	7.0
CT Responsible Global Equity 2 Inc	7.0
Janus Henderson Global Sust Eq I Inc	7.0
Liontrust Sust Fut Glbl Gr 2 Net Acc	7.0
EdenTree Responsible & Sust Glbl Eq B	6.0
iShares UK Equity ESG Index (UK) D Acc	5.0
Ninety One Global Environment I Inc	5.0
Rathbone Ethical Bond I Inc	5.0

#### Asset Allocation



	%
<ul> <li>Stock</li> </ul>	74
• Bond	19
• Other	4
<ul> <li>Cash</li> </ul>	3
Total	100

### Manager Information

The Hawksmoor Model Portfolio Service is managed by:

#### Richard Philbin CIO-Investment Solutions



Kishan Raja Investment Manager



For more information, please contact Jill Gill on 01392 454708 or at jill.gill@hawksmoorim.co.uk

### Availability

%

42

This Portfolio is available on the following platforms: Aegon Retirement, Aviva, IFDL, Novia, Quilter, Standard Life Wrap, Transact

### Equity Region Exposure Breakdown

	<ul> <li>North America</li> </ul>
	<ul> <li>United Kingdom</li> </ul>
	<ul> <li>Europe Developing</li> </ul>
	<ul> <li>Asia Emerging</li> </ul>
	• Japan
	<ul> <li>Asia Developing</li> </ul>
	<ul> <li>Australasia</li> </ul>
	• Other
	Total

There may be small variations in the holdings and asset allocation of the portfolio between platforms due to share class and fund availability. Where a fund is not available on a platform, a suitable alternative is chosen. There may be some circumstances when certain investments (e.g. property funds) may not be readily realisable and investors may experience difficulty in selling the investment or in obtaining reliable information as to its value. The values may not equal 100 due to rounding.

Important Information. For Professional Advisers only. This document is issued by Hawksmoor Investment Management Limited ("Hawksmoor") which is authorised and regulated by the Financial Conduct Authority. Hawksmoor's registered office is 2nd Floor Stratus House, Emperor Way, Exeter Business Park, Exeter, Devon EX1 3QS. Company Number: 6307442. This document does not constitute an offer or invitation to any person, nor should its content be interpreted as investment or tax advice for which you should consult your financial adviser and/or accountant. The information and opinions herein are compiled from sources believed to be reliable at the time of writing and are given in good faith, but no representation is made as to their accuracy, completeness, or correctness. Any opinion expressed in this document, whether in general or both on the performance of individual securities and in a wider economic context, represents the views of Hawksmoor at the time of preparation and may be subject to change. Past performance is not a guide to future performance. The value of an investment and any income from it can fall as well as rise as a result of market and currency fluctuations. You may not get back the amount you originally invested. All information referred herein is at the report date unless otherwise stated.

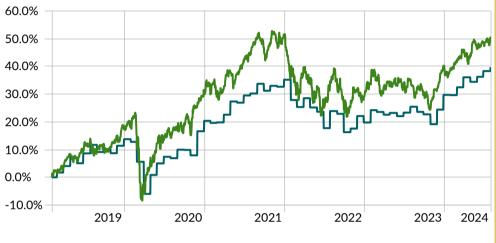
# Hawksmoor Equity Risk Sustainable World (80-100% Equity)

As of 31/07/2024

## Objective

Equity Risk (80–100% Equity) portfolios are intended for clients seeking returns similar to glob-al equity markets. The Portfolio value will tend to rise and fall with equity markets. The portfolio will be managed with an asset allocation and risk profile consistent with a Defaqto Risk Profile of 7. You should be looking to invest for at least 7 years. The objective of this portfolio is to invest into funds with a Sustainable or Ethical mandate and seeks to provide returns from a combination of income and capital growth.

## Performance (from inception)



-Hawksmoor Equity Risk Sustainable World

-ARC Sterling Equity Risk



# **Portfolio Facts**

Inception Date:	04/02/2019
Estimated Portfolio Yield	l (%): 1.75
5 Year Return (%):	33.02
# of Holdings:	19
Hawksmoor annual management charge (%):	0.25
Ongoing charges of underlying funds (%):	0.71
Transactional and incidental costs of underlying funds (%):	0.15

#### Ratings



## Cumulative Performance

	3 Months	1 Year	3 Years	5 Years	Since Inception
Hawksmoor Equity Risk Sustainable World	4.38	11.39	4.44	33.02	50.70
ARC Sterling Equity Risk	3.91	11.34	7.27	25.05	39.67

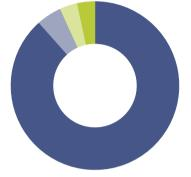
# Annual Performance

	YTD	2023	2022	2021	2020
Hawksmoor Equity Risk Sustainable World	7.48	8.56	-14.63	16.39	10.81
ARC Sterling Equity Risk	7.68	8.30	-11.40	12.31	5.82

There may be small variations in portfolio yield, costs and past performance of the portfolio between platforms due to share class and fund availability, and because of the timing of the trading. Performance data sourced from Morningstar (total return, bid to bid, excluding fund rebates, and excluding fees applied by the platform and adviser, but including Hawksmoor's fee). These figures refer to the past and past performance is not a reliable indicator of future results.

Fund Name	Portfolio Weighting %
iShares UK Equity ESG Index (UK) D Acc	9.0
Janus Henderson UK Responsible Inc I Inc	9.0
Royal London Sustainable Leaders C Inc	9.0
CT Responsible Global Equity 2 Inc	7.0
EdenTree Responsible & Sust Glbl Eq B	7.0
Janus Henderson Global Sust Eq I Inc	7.0
Baillie Gifford Rspnb Glb Eq Inc B Inc	6.0
Liontrust Sust Fut UK Gr 2 Net Acc	6.0
Stewart Inv APAC Ldrs Sstby B GBP Inc	6.0
Close Sustainable Select Fixed Inc X Acc	5.0

#### Asset Allocation



	%
<ul> <li>Stock</li> </ul>	88
• Bond	5
• Other	3
• Cash	3
Total	100

## Manager Information

The Hawksmoor Model Portfolio Service is managed by:

Richard Philbin CIO-Investment Solutions



Kishan Raja Investment Manager



For more information, please contact Jill Gill on 01392 454708 or at jill.gill@hawksmoorim.co.uk

# Availability

This Portfolio is available on the following platforms: Aegon Retirement, Aviva, IFDL, Novia, Quilter, Standard Life Wrap, Transact

### Equity Region Exposure Breakdown



	%
<ul> <li>United Kingdom</li> </ul>	38
North America	34
<ul> <li>Europe Developing</li> </ul>	13
<ul> <li>Asia Emerging</li> </ul>	6
<ul> <li>Asia Developing</li> </ul>	4
Japan	3
<ul> <li>Australasia</li> </ul>	2
<ul> <li>Latin America</li> </ul>	1
Africa/Middle East	0
<ul> <li>Europe Emerging</li> </ul>	0
Total	100

There may be small variations in the holdings and asset allocation of the portfolio between platforms due to share class and fund availability. Where a fund is not available on a platform, a suitable alternative is chosen. There may be some circumstances when certain investments (e.g. property funds) may not be readily realisable and investors may experience difficulty in selling the investment or in obtaining reliable information as to its value. The values may not equal 100 due to rounding.

Important Information. For Professional advisers only. This document is issued by Hawksmoor Investment Management Limited ("Hawksmoor") which is authorised and regulated by the Financial Conduct Authority. Hawksmoor's registered office is 2nd Floor Stratus House, Emperor Way, Exeter Business Park, Exeter, Devon EX1 3QS. Company Number: 6307442. This document does not constitute an offer or invitation to any person, nor should its content be interpreted as investment or tax advice for which you should consult your financial adviser and/or accountant. The information and opinions herein are compiled from sources believed to be reliable at the time of writing and are given in good faith, but no representation is made as to their accuracy, completeness, or correctness. Any opinion expressed in this document, whether in general or both on the performance of individual securities and in a wider economic context, represents the views of Hawksmoor at the time of preparation and may be subject to change. Past performance is not a guide to future performance. The value of an investment and any income from it can fall as well as rise as a result of market and currency fluctuations. You may not get back the amount you originally invested. All information referred herein is at the report date unless otherwise stated.