Wellian (HIS) Ethical Cautious

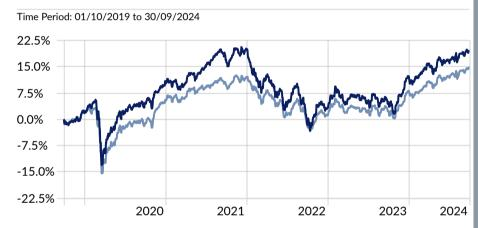
As of 30/09/2024

A range of portfolios designed and managed by the Investment Solutions team at Hawksmoor Investment Management.

Investment Objective

The Ethical Cautious model aims to provide a combination of long term capital growth and income for investors who are willing to accept a lower level of risk, by investing across global markets into a range of asset classes using funds which have passed ethical screens. The portfolio's benchmark is the IA Mixed Investment 20-60% Shares Sector.

Performance



-Wellian (HIS) Ethical Cautious

-IA Mixed Investment 20-60% Shares

Cumulative Performance

	3 Months	6 Months	1 Year	3 Years	5 Years
Wellian (HIS) Ethical Cautious	2.26	2.95	13.69	2.02	19.30
IA Mixed Investment 20-60% Shares	2.30	3.52	12.14	4.38	14.70

Annual Performance

	YTD	2023	2022	2021	2020
Wellian (HIS) Ethical Cautious	6.27	8.73	-13.92	8.79	8.36
IA Mixed Investment 20-60% Shares	6.11	6.86	-9.67	6.31	3.49

HAWKSMOOR
INVESTMENT MANAGEMENT

Portfolio Facts

Inception Date: 01/10/2020

5 Year Return (%): 19.30

of Holdings: 21

Hawksmoor annual management 0.35 charge (%):

Ongoing costs of underlying funds (%): 0.64

0.11

Transactional and Incidental costs of underlying funds (%):

Estimated Portfolio Yield (%): 2.83

There may be small variations in the yield, costs, and past performance of the portfolio between platforms due to share class and fund availability, and because of the timing of the trading. Performance data sourced from Morningstar (total return, bid to bid, excluding fund rebates). Performance figures excluding fees applied by the platform, adviser, and Hawksmoor. The addition of these fees would have an impact on performance. These figures refer to the past and past performance is not a reliable indicator of future results.

Source: Morningstar Direct

Top Holdings

Fund Name	Portfolio Weighting %
Rathbone Ethical Bond Fund I Acc	7.0
RLBF II Royal London Ethical Bond M Acc	7.0
Royal London Sustainable Leaders C Acc	7.0
BNY Mellon Sus Real Return Ins W Acc	6.0
CT Responsible UK Equity 2 Acc	6.0
Liontrust Sust Fut Corp Bd 2 Grs Inc	6.0
Royal London Inv Grade SD Credit Z Inc	6.0
Close Sustainable Select Fixed Inc X Acc	5.0
Liontrust Sust Fut Eurp Gr 2 Net Acc	5.0
Royal London S/T Fxd Inc Enh Y Acc	5.0

Manager Information

The range of Model Portfolios is managed by:

Richard Philbin CIO- Investment Solutions



Kishan Raja Investment Manager

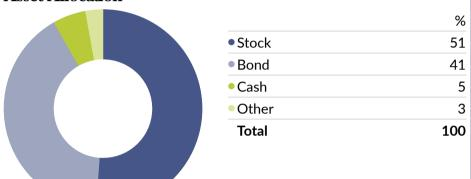


For more information, please contact Jill Gill on 01392 454708 or at jill.gill@hawksmoorim.co.uk

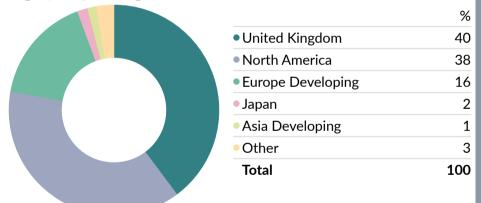
Availaility

This Portfolio is available on the following platforms: Aviva and Elevate

Asset Allocation



Equity Region Exposure Breakdown



There may be small variations in the holdings and asset allocation of the portfolio between platforms due to share class and fund availability. Where a fund is not available on a platform, a suitable alternative is chosen. There may be some circumstances when certain investments (e.g. property funds) may not be readily realisable and investors may experience difficulty in selling the investment or in obtaining reliable information as to its value. The values may not equal 100 due to rounding.

Important Information. For Professional advisers only. This document is issued by Hawksmoor Investment Management Limited ("Hawksmoor") which is authorised and regulated by the Financial Conduct Authority. Hawksmoor's registered office is 2nd Floor Stratus House, Emperor Way, Exeter Business Park, Exeter, Devon, EX1 3QS with company number 6307442. This document does not constitute an offer or invitation to any person, nor should its content be interpreted as investment or tax advice for which you should consult your financial adviser and/or accountant. The information it contains have been compiled from sources believed to be reliable at the time and are given in good faith, but no representation is made as to their accuracy, completeness or correctness. Past performance is not a guide to future performance. The value of an investment and any income from it can fall as well as rise as a result of market and currency fluctuations. You may not get back the amount you originally invested. All information referred herein is at the report date unless otherwise stated.