

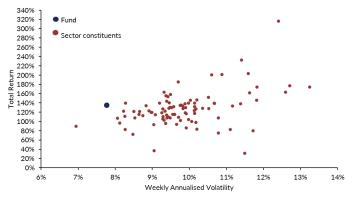


31st December 2024

The Fund's primary aim is to deliver an attractive level of income, whilst also delivering capital growth over the medium to long term (defined as rolling periods of 3-5 years). To achieve this the managers will aim to ensure the Fund's yield will always be at a premium to a composite index of financial asset classes (equities, bonds, property and cash).

PERFORMANCE (net of all charges)





Discrete annual calendar year performance %

	2024	2023	2022	2021	2020	2019	2018	2017	2016	2015	2014	2013	2012*
Fund	7.3	4.7	-6.7	14.0	-1.1	11.0	-3.6	12.8	15.7	3.6	6.6	17.2	10.1
Sector	9.0	8.1	-10.0	10.9	5.3	15.8	-6.1	10.0	12.9	2.7	4.9	14.5	4.8
Quartile in Sector	4	4	1	1	4	4	1	1	2	2	2	2	1

$\label{lem:cumulative} \mbox{Cumulative performance \% growth to last month end}$

	Annualised since launch	Since launch	10 years	5 years	3 years	1 year	3 months
Fund	6.9	134.8	70.8	18.2	4.7	7.3	-2.2
Sector	6.2	115.9	71.5	23.8	6.0	9.0	1.2
Quartile in Sector	2	2	3	4	3	4	4

Source: FE fundinfo. All figures are presented after charges and fees plus any income credited during the period, on a total return basis, bid to bid in GBP. All information is at 31/12/2024 for the C Acc share class unless otherwise stated. C Acc share class launched 05/03/2014 so performance history extended to first share class launch date. Scatter chart data from launch on 13/04/2012. *From launch on 13/04/2012.



FUND FACTS

Launch Date: 13th April 2012

Fund Size: £136.6m

Type of Fund: OEIC UK UCITS Scheme **Sector:** IA Mixed Investment 40-85% Shares

ISA Availability: Yes

Price: Available at www.hawksmoorim.co.uk and

www.apexgroup.com
Historic Yield: 4.05%

Projected Yield: 4.73% (as at 31/12/2024) **Yield Benchmark:** 4.02% (as at 31/012/2024)

XD Dates: 1st February, 1st May, 1st August and 1st November Payment Dates: 31st March, 30th June, 30th September and 31st

December

Fund Management team: left to right, Ben Mackie, Ben Conway, Daniel Lockyer and Dan Cartridge



TOP 20 HOLDINGS

	Weighting
Man Income	4.8%
Konwave Gold Equity	4.7%
Prusik Asian Equity Income	4.0%
Temple Bar Investment Trust	3.7%
Law Debenture Corp PLC	3.6%
VT De Lisle America	3.5%
VT Downing Small & Mid Cap Income	3.4%
WS Lightman European	3.3%
CIM Dividend Income	3.1%
Man Sterling Corporate	3.0%
Aberforth Smaller Companies	3.0%
Pacific North of South EM Income Opportunities	2.6%
WS Gresham House UK Multi Cap Income	2.5%
Artemis UK Select	2.5%
Partners Group Private Equity	2.5%
Taylor Maritime	2.5%
Tufton Oceanic	2.5%
Cordiant Digital Infrastructure	2.2%
TwentyFour Income	2.2%
CC Japan Income & Growth	2.1%

Total Number of Holdings: 46

Exposure to Listed Closed-Ended Investment Companies: 50.4%

IA Mixed Investment 40-85% Shares Sector restrictions

Sterling, Euro and US Dollar: 78.0% (min. 50%)

Equities: 61.8% (min. 40%, max. 85%)

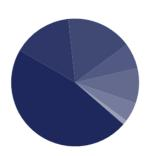
ALLOCATION BREAKDOWN

	Weighting
Fixed Income	14.5%
Asset Backed Debt	8.5%
Convertible Bonds	0.0%
Corporate Bonds	3.9%
Emerging Market Debt	2.1%
Sovereign Bonds	0.0%
Equities	60.1%
Asia Pacific ex-Japan Equities	7.3%
Emerging Markets Equities	2.6%
European Equities	3.3%
Global Equities	0.0%
Japan Equities	6.3%
Precious Metal Equities	4.6%
Private Equity	6.6%
UK Equities	25.9%
US Equities	3.5%
Real Assets/ Alternatives	24.3%
Energy Storage	0.0%
Infrastructure	13.6%
Precious Metal Bullion	0.0%
Property	5.7%
Royalties	0.0%
Shipping	5.0%
Cash	1.1%
Total	100.0%

PORTFOLIO BREAKDOWN

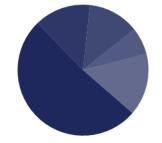
Geographic Breakdown

- UK 47.0%
- Europe ex UK 14.9%
- North America 16.6%
- Japan 6.5%
- Asia ex Japan 8.8%
- Emerging Markets 5.0%
- Other 1.2%



Currency Breakdown

- Sterling 51.4%
- US Dollar 13.9%
- Euro 12.6%
- Japanese Yen 6.7%
- Other 15.4%



FUND INFORMATION

Investment Objective

The investment objective of the Fund is to provide income with the prospect of capital growth.

Investment Policy

The Fund's portfolio will consist primarily of a diversified range of open and closed ended funds. The portfolio will be actively managed, with the Investment Manager seeking to take advantage of inefficiencies in the pricing of closed ended funds and significant movements in financial markets. Through its investments in these collectives, the portfolio will be exposed to a range of asset classes (such as equities, bonds, property and commodities), underlying currencies, geographic spread and funds managed by a variety of fund management groups and style of investment manager.

Investment Outcome

The Fund's primary aim is to deliver an attractive level of income, whilst also delivering capital growth over the medium to long term (defined as rolling periods of 3-5 years). In doing this the managers will aim to ensure the Fund's yield will always be at a premium to a composite index of financial asset classes (equities, bonds, property and cash). The intention is to increase the distribution alongside capital growth in order to maintain an attractive distribution yield for new and existing investors. In striving to achieve these targets, the managers invest in a variety of financial assets which can be volatile. They will seek to mitigate this volatility by ensuring a diversified portfolio of assets, each of which shares the common characteristics of a margin of safety and low intra-asset correlations.

COSTS AND CHARGES*

B GBP	B EUR	C GBP	D GBP
1.00%	0.75%	0.75%	0.50%
0.49%	0.49%	0.49%	0.49%
0.21%	0.21%	0.21%	0.21%
1.70%	1.45%	1.45%	1.20%
0.06%	0.06%	0.06%	0.06%
0.00%	0.00%	0.00%	0.00%
1.76%	1.51%	1.51%	1.26%
£5,000	€5,000	£2,000,000^	£30,000,000
No	Yes	Yes	Yes
	1.00% 0.49% 0.21% 1.70% 0.06% 0.00% 1.76%	1.00% 0.75% 0.49% 0.49% 0.21% 0.21% 1.70% 1.45% 0.06% 0.06% 0.00% 0.00% 1.76% 1.51% £5,000 €5,000	1.00% 0.75% 0.75% 0.49% 0.49% 0.49% 0.21% 1.70% 1.45% 1.45% 0.06% 0.06% 0.06% 0.00% 0.00% 1.76% 1.51% 1.51% 1.51% £5,000 €5,000 £2,000,000^

See 'Explaining the OCF' document for more details.

SHARE CLASS IDENTIFIERS

	B Income	B Accumulation	B Accumulation EUR	C Income	C Accumulation	D Income	D Accumulation
Sedol	В7СРТ93	B7L5TW7	B9CSC86	BJ4GVM5	BJ4GVL4	BJ4GVP8	BJ4GVN6
ISIN	GB00B7CPT937	GB00B7L5TW76	GB00B9CSC867	GB00BJ4GVM54	GB00BJ4GVL48	GB00BJ4GVP85	GB00BJ4GVN61

PLATFORM AVAILABILITY

7IM, Aegon, AJ Bell Investcentre, Allfunds, Allianz Life, Ascentric, Aviva, Canada Life International, Chelsea Fundstore, Elevate, Embark, Fidelity, Fundament, FundsNetwork, Hargreaves Lansdown, Interactive Investor, James Hay, L&G International, La Mondiale, Lombard, Moventum, Novia, Novia Global, Nucleus, Parmenion, BNY Pershing Nexus, Pictet, Prudential International, Quilter, Quilter Ireland, Quilter Isle of Man, Seb Life International, Standard Life, Transact, True Potential, Utmost Wealth Solutions, Zurich.

^{*}As at 30/04/2024.

[^] Waived on all platforms.

DEFINITIONS

Administration Costs Including charges of the Authorised Corporate Director, Administrator, Depositary etc.

Annual Management ChargeThe only fee that Hawksmoor receive for the management of the Funds.

Bonds Debt issued by a company (corporate) or government (sovereign) in order to raise money.

Equities Shares in a company.

Historic Yield The last four quarterly dividends divided by the month end price.

Incidental Costs

The performance fee on the Fund - our three Funds do not have performance fees

OCF The Ongoing Charge Figure (OCF) is the estimated annual charge for investing in a Fund.

OEIC An Open-Ended Investment Company is a type of investment vehicle that can vary in size and

invests in other companies or funds.

Payment Date

The date on which investors in the Income share class receive income payments.

Real Assets 'Physical or intellectual property' assets where the value is expected to keep pace with inflation,

such as property, ships or precious metal bullion.

Transaction CostsThe charges associated with buying and selling the underlying holdings

Synthetic Costs - Open Ended Funds The charges of the underlying Open Ended Fund holdings.

XD Date The date on which all share classes no longer come attached with the right to receive the income

accumulated by the Fund since the last XD date.

Yield Benchmark Equally weighted historic yields of the following IA Sectors: Global Equity Income, Standard Money

Market, UK Direct Property, Sterling Strategic Bond, UK Equity Income.

RATINGS AND AWARDS







CONTACT INFORMATION









www.hawksmoorim.co.uk

Apex Fund Services UK Ltd, Hamilton Centre, Rodney Way,

Chelmsford, Essex, CM1 3BY **Dealing Line:** 0345 026 4283







07384 114953

IMPORTANT INFORMATION

This document is issued by Hawksmoor Fund Managers which is a trading name of Hawksmoor Investment Management ("Hawksmoor"), the investment manager of the MI Hawksmoor Distribution Fund ("Fund"). Hawksmoor is authorised and regulated by the Financial Conduct Authority. Hawksmoor's registered office is 2nd Floor Stratus House, Emperor Way, Exeter Business Park, Exeter, Devon EX1 3QS. Company Number: 6307442. The Fund's Authorised Corporate Director, Apex Fundrock Ltd ("Apex Fundrock") is also authorised and regulated by the Financial Conduct Authority. This document does not constitute an offer or invitation to any person, nor should its content be interpreted as investment or tax advice for which you should consult your financial adviser and/or accountant. The information and opinions it contains have been compiled or arrived at from sources believed to be reliable at the time and are given in good faith, but no representation is made as to their accuracy, completeness or correctness. Hawksmoor, its directors, officers, employees and their associates may have a holding in the Fund. Any opinion expressed in this document, whether in general or both on the performance of individual securities and in a wider economic context, represents the views of Hawksmoor at the time of preparation and may be subject to change. Past performance is not a guide to future performance. The value of an investment and any income from it can fall as well as rise as a result of market and currency fluctuations. You may not get back the amount you originally invested.

Please read the Prospectus and the relevant version of the Key Investor Information Document ("KIID") which can be found on our website www.hawksmoorim.co.uk before making an investment. All information referred herein is at 31/12/2024 for the C Acc share class unless otherwise stated. C Acc share class launched 05/03/2014 so performance history extended to first share class launch date.